Spanish Castles Quilt Challenge

In July, I am traveling to Barcelona, Spain, to sing Verdi's Requiem. To help me kick off my adventure, I'm organizing a quilt challenge where we will make a quilt to be donated next year to the fund raising event for the Cheyenne Youth Symphony.

This is a four part quilt challenge. Part One: Starting July 1, enter the challenge by selecting 3 neutral fat quarters from our basket of neutrals (\$9). Your buy-in gets you the Spanish Castle Quilt Pattern. Part Two: You have one month to make your block. Return your completed block by August 1. Part Three: Everyone who has entered the challenge and completed the block gets to participate in the "mosaic" portion of the quilt. I will put the quilt top together and then draw a musical image (like a treble clef) on the top of the quilt. Everyone who has completed Part One & Two will have an opportunity to fuse a square of colorful fabric onto the quilt. Make sense? We will "color in" in the treble clef with colorful squares. I will then quilt the quilt and it will be donated the Cheyenne Youth Symphony for an auction at their fund raiser next year.

So what about Part Four? Everyone who enters the challenge, is eligible for Part Four. To enter Part Four, you need to buy 2 fat quarters of colorful fabrics from our basket of colorful fats and one neutral fat quarter. With those fats construct up to two Spanish Castle blocks. Turn in your completed colorful block(s) and you will be entered into a drawing to win a selection of the blocks made by other quilters --each block gets you one entry. Make sense? Make up two colorful Spanish Blocks with the 3 fat quarters. Each block gets you one entry into the drawing. You may enter as many times as you like, but each entry requires you to buy three fat quarters from the colorful basket. Drawing winners will win up to 6 blocks (all depending on how many blocks get turned in). Multiple winners are possible. Timing is the same for this challenge: July 1-August 1.

It sounds like a lot of rules, but it's pretty simple. Make a neutral block , with fats purchased from the store, and help participate in making a quilt to be donated to the Cheyenne Youth Symphony. In addition, make a colorful block and put your name in for a drawing to win up to 6 blocks to make your own Spanish Castle quilt. Don't worry--we will color coordinate the blocks that are turned in.

Stay tuned for the pattern.



ROW BY ROW!

Here is our Row! It's called, "Who Let the Horses Out of the Barn." The block with the horses is an elongated Hole in the Barn Door block.



Our new license plates. Plates are for sale now. Row By Row starts June 21!



June 16, 2017

"I want my own blog," Becca told me this morning. Don't ask. I know she's a dog.

"Becca, you can't type."

"That's okay, I'll dictate."

"Becca, you can't talk."

"Of course I do. I talk all day long."

"No, you bark at things, but that's not like talking. I'm the only one who talks back and I tell you to be quiet."

"If I didn't bark at the joggers, they'd come over to the fence & try to pet me."

"No they wouldn't." "Yes they would."

"No they... Never mind, why do want a blog?"

"So I can twitter."

"You mean tweet."

"Exactly." Sigh. Sometimes, it's not easy carrying on a conversation with a mini Aussie.

"Becca?"

"Well, the birds do it all the time." I wasn't expecting this, given the amount of political tv she's been watching lately.

"They wake up at 4:30 in the morning and start this conversation with themselves."

"Do you mean that single bird that starts chatting and no other bird is listening at that hour of the morning?"

"Yup. And it's just talking nonsense, like, 'I'm up. Great day. What's for breakfast? Anyone found good worms? Is anyone else awake?" And it just repeats over & over again until it wakes up the entire neighborhood. And they all start talking about the same thing. Then they all go back to sleep about 6."

She's right about that. It's really annoying. I'm considering using ear plugs. I had a nocturnal robin one year that started his cacophony about 2 a.m. I shot a potato at him with my spud gun. It worked. He found a different tree.

But spring has come and the birds wake up early. The males are the ones that make the most noise. Becca snorted at that.

"It's that way with humans, too," she observed. "The males are the ones that loudly tweet during the early morning hours. You know, the ALL CAPS tweets."

"Becca, you can't even read. Anyway, the males are establishing their territories, attracting mates and telling everyone within hearing distance that they made it through the treacherous night, and they might just be showing off a bit. Or at least that's one theory. They also use up a lot of energy tweeting and by 6 a.m., they're pooped."

"That's why I bark at them all day," Becca said slyly. "Keeps them up so maybe they'll sleep longer at night."

"And how's that working for you?"

She just glared at me.


"Want some ear plugs?"

WHAT'S NEW!!

We have kings sized bats in packages, just arrived! From Moda:







A Real Production of the Area and Area



and a state of the second s

From Hoffman:





and the state of t





and the second s



mode - - -



morte morte

















And we have the BH&R in color Bison and Denim. Plus the smaller version of the horse in colors Tea Rose, Navy, Bison, and Peace.

M2790-372 Saddle





June Classes and Special Events (Check calendar below for dates & times)

1. Get R' Done--Stitch Your Bindings Down! Come on the first Saturdays from 1-4 and sit & stitch on your bindings. If you need help cutting, stitching deciding on color--this is the class for you. \$5 per class/Saturday.

2. Beginning Quilting starts June 7 from 1-4 OR June 11 1-4. Class is \$65. Class runs 8 weeks, with a break in July.

3. All Things Christmas: We are doing various small Christmas projects this year. \$20

4. Mod Dogs: June 10, 1-6. \$20. Fast Fun project using jelly rolls --and in my example, cheater fabric for the sides. You will learn machine applique for the dogs, which are fused onto a very fun fabric that is a linen/cotton blend with some metallic thrown in. \$20

5. Take 5, June 15 Or June 22 from 10:30-5. This is a fun, fast quilt--actually all summer we are doing fun fast quilts. This is a great quilt for a graduate, father's day gift, movie night quilt. \$20

6. Wildlife Quilt using Hoffman's Call of the Wild panel and a Mountain Peaks Creation pattern. June 17, 10:30-5. We have 3 kits left, so don't hesitate too long. The class will focus on how to fussy cut the panel to turn your quilt into a "looking through the window" styled quilt. \$20

7. T-Shirt Quilt, June 22 from 2-6. Learn how to prepare your t-shirts for your quilt. We will talk about scheduling another class to design your fantastic memory quilt. \$20

8. English paper piecing on June 26, 2-4. Come learn how to hand stitch using the English paper piecing method. It's an ongoing class, and class fee is \$20 for the year.

9. See the schedule for other classes: Friday Nighters, Knitting, Embroidery Club, Block of the Month, Monthly Minis, and Open sews.

June Classes and Special Events

June 2017						
Sunday	Monday	Tuesday	Wednesday	Thursday	Friday	Saturday
				1 State Shop Hop Begins	2 Open Sew1-4	3BOM 10:30- 11:30 Get R' Done- Stitch Your Bindings Down! 1-4 Monthly Mini 4-6
4 CLOSED	5	6	7 Beginning Quilt 1-4	8 Knit Pickers' Club 6-8:30	9 _{All} Things Christmas 1-4 Full Moon	10Embroidery Club 10-noon Mod Dogs 1-6
11 Beginning Quilt 1-4	12	13	14 Beginning Quilt 1-4	15 Take 5 10-30-5	16 Open Sew1-4	17 Wildlife Quilt 10:30-5
18 Beginning Quilt 1-4 <u>Father's Day</u>	19	20	21 Beginning Quilt 1-4 Row by Row Begins	22 Take 5 10-30-5	23	24 T-Shirt Quilt 2-6
25 Beginning Quilt 1-4	26 English Paper Piecing 2-4	27	28 Beginning Quilt 1-4	29	30 Friday Nighters 5:30 -?	Color of the month: Brown

Sunday	Monday	Tuesday	Wednesday	Thursday	Friday	Saturday
						1BOM 10:30-11:30 Get R' Done-Stitch Your Bindings Down! 1-4 Monthly Mini 4-6
2 Beginning Quilt 1-4	3 Jelly Roll Race 10:30-5	4 X-Block Flag 10-3 Independence Day	5 Beginning Quilt 1-4	6	7 All Things Halloween 1-4	8Embroider Club 10- noon Fat Quarter Fun 1 6 Turning 20 Full Moon
9 Beginning Quilt 1-4	10 Fat Quarter Fun 1-6 Turning 20	11	12 Beginning Quilt 1-4	13 Knit Pickers' Club 6-8:30	14	15
16	17	18	19	20	21 Open Sew1-4	22
23	24	25	26	27	28	29 Color of the month: Blue
30 Beginning Quilt 1-4	31 English Paper Piecing 2-4					

Sunday	Monday	Tuesday	Wednesday	Thursday	Friday	Saturday
		1	2 Beginning Quilt 1-4	3	4 Open Sew1-4	5 BOM 10:30- 11:30 Get R' Done- Stitch Your Bindings Down! 1-4 Monthly Mini 4-6
6 Beginning Quilt 1- 4	7Full Moon	8	9 Beginning Quilt 1-4	10 Knit Pickers' Club 6-8:30	11 All Things Christmas 1-4	12 Embroidery Club 10-noon
13 Beginning Quilt 1-4	14	15	16 Beginning Machine Quilting 1-4	17	18 Open Sew1-4	19 Solar Eclipse extravaganza: Day 1: Disappearing Sun quilt 10:30-5
20Solar Eclipse extravaganza: Day 2: Reappearing Sun quilt 1-6	21 Solar Eclipse extravaganza: Day 3: Solar Eclipse quilt & road trip 8- 5	22	23	24	25 Friday Nighters 5:30 -?	26 Counterpoint 10:30-5
27	28 English Paper Piecing 2-4	29	30	31		Color of the month: Black

HAND EMBROIDERY CLUB

If you want to learn to hand embroider or just brush up your technique, join us on the second Saturday of the month from 10 to noon. We provide free vintage patterns, and this year we will have free patterns of girls with hats, that you can embroider, embellish and color. Each month Kathy Sconce shows us a new stitch to try, plus, she guides us through thread choices, how to knot, fabrics to use, and tracing techniques.

Knit Pickin' Club

This is another get-together class to sit & knit, work on our projects, share information and get some help. We will share techniques, suggest patterns, but mainly we'll sit & knit (or pick).

Toad Toters

On full moon days (as noted in the calendar) you will get 20% off all purchases (not otherwise discounted) that you can fit in your bag. You must bring your bag to participate. Full Moon Days: Jan 12, Feb 10, March 12, April 11, May 10.

Discount Policy

We will honor only one discount -- whichever is largest. You can't combine a 10% with a 25% discount to get a 35% discount. On this we can't be bribed.

Color of the Month January purple, February red, March green, April yellow, May neutrals/beiges/whites.

Join the fun and come feel the difference of quality fabrics.

Happy quilting!

Sincerely, Barbara Boyer Around the Block 307-433-9555 www.aroundtheblockguilts.com